humiSteam: the evolution of the species of electrode humidifiers







humiSteam, the immersed electrode humidifier, is the culmination of CAREL's thirty-year experience in the field of steam humidification and the rational choice for a vast series of applications: civil environments, offices, industrial facilities, and steam baths.

Today humiSteam is available in a completely upgraded range, in 3 versions:

- humiSteam "basic", humidifier managed by an external controller or BMS, range from 1 to 65 kg/h;
- humiSteam "X-plus", with integrated controller and range from 1 to 130 kg/h;
- humiSteam "Wellness" for steam baths, available up to 65 kg/h (described in a separate document). The new 18 kg/h model is available in all versions.

Compared to the previous series – UEP and UEH – the new range offers:

- simpler use: large user-friendly control panels with wide graphic LCD & detailed diagnostic information;
- improved reliability: the cylinders have exclusive connectors that do not require tools, and all units are fitted with drain pump;
- better performance: the humidifier starts faster and accepts a wider range of supply water conductivity.
 The control software automatically adjusts operation based on the characteristics of the water, so as to simplify installation and optimise maintenance-free life.

All the new models feature Modbus® connection.



Easy to use: backlit LCD for clear understanding of the unit status and diagnostics



Reliability: cylinders with quick power connectors for easy, fast and risk-free maintenance



Performance: the unit starts faster and reaches the set point much quicker



Connectivity: integrated Modbus® communication protocol

X-plus controller:

The type "X" humiSteam humidifiers have a built-in controller with graphic display and keypad for programming and controlling operation. The following modes can be selected:

- ON/OFF by external humidistat
- Proportional based on an external voltage or current signal
- Proportional based on an external signal plus a safety limit probe in the duct
- Modulating based on the set point and a humidity probe reading
- Modulating based on the set point, a humidity probe reading and a limit probe in the duct.
- Modulating based on the set point and the reading of an external temperature probe (e.g. steam baths)
- Controlled by BMS

The steam flow-rate is modulated continuously from 20 to 100% of maximum capacity (10 - 100% in the 90 & 130 kg/h models). The type "X" humiSteam humidifiers can accept the following signals, selected on the keypad: voltage-free contact from a humidistat, 0 - 1 V, 0 - 10 V, 2 - 10 V, 0 - 20 mA, 4 - 20 mA, 0 - 135 Ohm external load.





The type "x" controllers exploit all the advantages of pCO technology, the family of CAREL programmable controllers:

- simplicity, with the graphic display and messages in different languages;
- operation with daily and weekly time bands & variable set points;
- BMS connectivity via various types of LAN (e.g.: Modbus®, BACnet™, LON®);
- complete diagnostics with text messages, alarm log with time stamping;
- remote diagnostics via GSM (optional);
- automatic draining in standby.

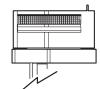
Basic controller (Y):

- ON/OFF or proportional control (voltage or current signal);
- flow-rate modulation: 20% 100%
- · adjustable maximum capacity
- · cylinder life counter
- automatic draining in standby
- · complete diagnostics with memory

The "basic" humidifiers have a large LCD display with numbers and graphic icons for easy and intuitive operation.

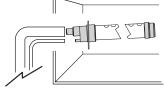
ACCESSORIES





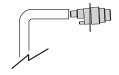
VSDUA0002 & VRDXL0000: steam blower VSDBAS0001: remote support





DP*: linear steam distributor (inlet Ø 22 mm, Ø 30 mm, Ø 40 mm)





SDP*: plastic nozzle up to 15 kg/h steam

Probes



DPW*: temperature and humidity probe for civil environments



DPP*: temperature and humidity probe for industrial environments



ASET*: temperature and humidity probe for steam baths



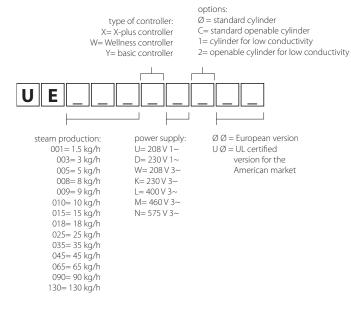
DPD*: temperature and humidity probe for ducts



MODELS

Specifications	UE001*	UE003*	UE005*	UE008	UE009*	UE010*	UE015*	UE018*	UE025*	UE035*	UE045*	UE065*	UE090*	UE130	
General															
Rated steam production (kg/h)	1.5	3	5	8	9	10	15	18	25	35	45	65	90	130	
Power input (kW)	1.12	2.25	3.75	6.00	6.75	7.50	11.25	13.5	18.75	26.25	33.75	48.75	67.5	97.5	
Power supply (other volt. on request) • 200, 208 or 230 Vac (+10 to -15%), 50/60 Hz single-phase • 200, 208, 230 Vac (+10 to -15%), 50/60 Hz three-phase • 400, 460, 575 Vac (+10 to -15%), 50/60 Hz, three-phase	•	•	•	•	•	•	•	•	•	•	•	•	•	•	
Steam connection (mm)	Ø 22/30	Ø 22/30	Ø 30	Ø 30	Ø 30	Ø 30	Ø 30	Ø 30	Ø 40	Ø 40	Ø 40	Ø 2x40	Ø 2x40	Ø 4x40	
Outlet pressure limits (Pa)	0-1500	0-1500	0-1300	0-1300	0-1350	0-1350	0-1350	0-1350	0-2000	0-2000	0-2000	0-2000	0-2000	0-2000	
Number of boilers			1						1					2	
Operating conditions		1T40 °C, 10 to 90% rH non-condensing													
Storage conditions						-10T70 °C	_, 5 to 95%	6 rH non-co	ondensing	3					
Index of protection							IF.	P20							
Water fill															
Connection							3/4"(G male							
Temperature limits (°C)		1T40													
Water pressure limits (MPa-bar)		0.1 to 0.8 - 1 to 8													
Instant flow-rate (I/m)	0.6					1	1.1			5.85			1	14	
Total hardness (°fH) (*)							≤	≤40							
Conductivity limits (µS/cm) (*)							75 to	o 1250							
Water drain															
Connection		Ø 40													
Temperature (°C)		≤100													
Instant flow-rate (I/m)		7								22	2.5		2	45	
Steam blower															
Number						1							2	3	
Туре		VSDU0A*									VRD	OXL*			
Power supply (Vac)	24									2.	30				
Rated power (W)		37									3	35			
Rated air flow (m3/h)	192										6.	50			
Network															
Integrated network connections						U	JEX* & UE	Y*: Modbu	IS®						
Optional network connections				UEX*	& UEW*: F	RS485, BAC	net™, LON	N®, Etherne	t™, RS232	+ GSM (op	otional)				
Controller	UEY* / UEX* / UEW*						UEY* / UEX* / UEW*							EX*	

UNIT CODE



+302238341 - 1.0 - 01.03.2008